

Al Dhabi Capital MENA Fund

October 2024

This marketing document is only for professional investors. Investors should read the legal document which accompanies the fund's prospectus



Fund Fact Sheet

Investment Team



Christian Ghandour Senior Portfolio Manager Christian has been the lead manager for the AlDhabi MENA strategies since 2010.

Fund Details

AUM (US\$) 235.94M Nav Per Share (US\$) 1,619.83

Fund Terms

Launch Date 02 May 2021
Liquidity Monthly

Fund Manager Al Dhabi Capital Limited

Management Fees 1.5%
Performance Fees 15%
Redemption Fees 2% Year 1

Administrator Maples Fund Services

Auditor KPMG

Domicile Cayman Islands

Bloomberg Ticker ADCMENA KY Equity

Fund Profile

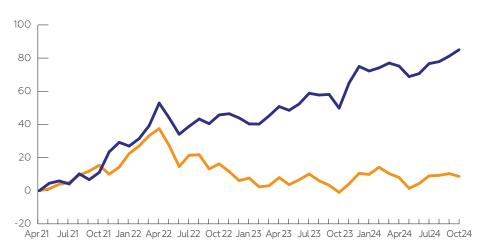
Investment objective

The Fund will seek attractive asymmetric risk-return diversified opportunities using a combination of top-down and bottom-up approach. The process is research driven and calls for in-depth fundamental analysis of countries and stocks. The Fund will strive to identify and invest in secular long-term trends, major events that affect the market liquidity structure and invest in quality names with high return on invested capital, an established competitive advantage and robust management.

Fund Performance*

Monthly Performance Since Inception (%)

■ ADC MENA Fund ■ Index: MSCI Arabian Markets



Monthly Gross Returns~(%)

	Jan	Feb	Mar	Apr	May	Jun	Jul	Aug	Sep	Oct	Nov	Dec	YTD	Cum.
2021	-	-	-	-	4.46	1.36	-1.71	5.87	-3.19	4.06	11.21	4.62	29.14	29.14
2022	-1.72	3.58	5.95	9.73	-5.83	-6.86	3.60	3.15	-1.98	3.77	0.50	-1.74	11.42	43.88
2023	-2.50	-0.06	3.55	3.85	-1.51	2.58	4.22	-0.66	0.24	-5.23	10.16	6.03	21.60	74.96
2024	-1.58	1.11	1.65	-1.05	-3.61	1.06	3.54	0.68	1.84	2.16			5.76	85.03

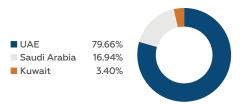
Cumulative performance (%)

	MTD	QTD	YTD	1Y	3Y	Cum.
Al Dhabi Capital MENA Fund	2.16	2.16	5.76	23.52	66.70	85.03
MSCI Arabian Markets	-1.54	-1.54	-1.67	9.74	-5.83	8.60

Calendar year performance (%)

	2021	2022	2023	2024
Al Dhabi Capital MENA Fund	29.14	11.42	21.60	5.76
MSCI Arabian Markets	14.23	-7.15	4.13	-1.67

Country breakdown



Sector breakdown

■ Consumers

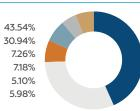
Financials

Utilities

Energy

Other

■ Industrial



^{*} Source: Al Dhabi Capital PMA System



Al Dhabi Capital MENA Fund

Disclaimer:

This material is distributed by Al Dhabi Capital Limited. (the "Firm"). It is intended for professional investors only and no other person should act upon it. Neither the Firm nor the Fund are registered or authorized in all jurisdictions and the Fund may not be available to all investors in a jurisdiction. Accordingly, if persons who come into possession of this material have any questions about the registration or authorization of the Fund or the Investment Manager, they should contact the Firm for further information. This material is for information purposes only: it does not constitute investment advice, nor does it constitute an offer to sell or the solicitation of an offer to buy shares in the Fund. This material may not be distributed, published, or reproduced, in whole or in part without the express permission of the Firm. Al Dhabi Capital Limited is regulated by the Financial Services Regulatory Authority of the Abu Dhabi Global Markets. (Financial Services Permission Number 160019).